VALLEY CLEAN ENERGY ALLIANCE

Staff Report – Item 6

TO: Community Advisory Committee

FROM: Rebecca Boyles, Director of Marketing & Customer Care

SUBJECT: Customer Enrollment Update (Information)

DATE: February 24, 2022

RECOMMENDATION

Receive the Customer Enrollment update as of February 16, 2022.

Attachment:

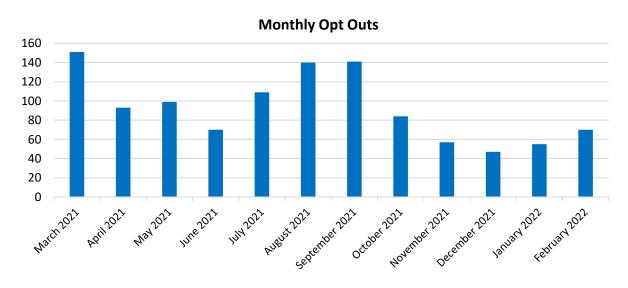
1. February 16, 2022 Customer Enrollment update

	Davis	Woodland	Winters	Yolo Co	Total	Residential	Commercial	Industrial	Ag	NEM	Non-NEM
VCEA customers	27,892	20,660	2,543	10,716	61,811	53,794	6,066	7	1,856	10,905	50,906
Eligible customers	29,187	23,732	2,853	12,265	68,037	59,104	6,691	7	2,131	12,069	55,968
Participation Rate	96%	87%	89%	87%	91%	91%	91%	100%	87%	90%	91%

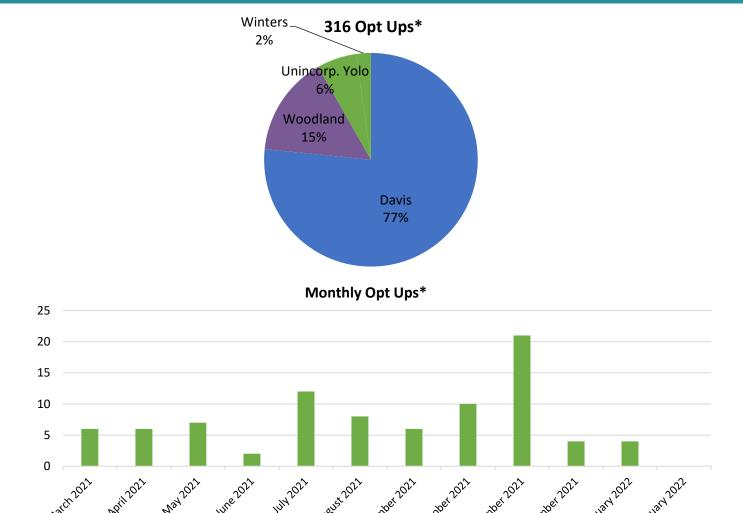
All Winters customers are now enrolled and are included in this table.

% of Load Opted Out

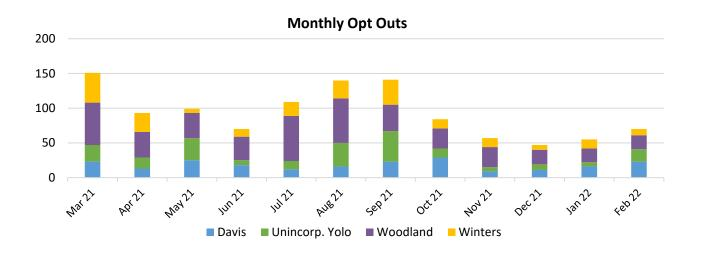
Residential	sidential Commercial		Ag	Total	
10%	10%	0%	13%	10%	

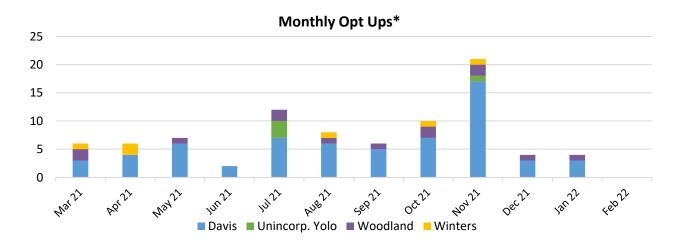






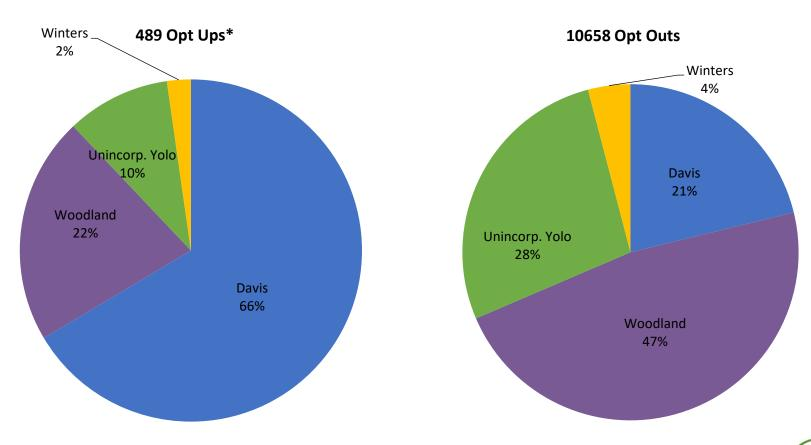
^{*} The numbers in the pie chart represent opt ups for customers who are currently enrolled. The numbers in the bar graph represent opt up actions taken regardless of current enrollment status.





^{*} These numbers represent all opt up actions ever taken regardless of current customer enrollment status.







^{*} These numbers represent all opt up actions ever taken regardless of current customer enrollment status.